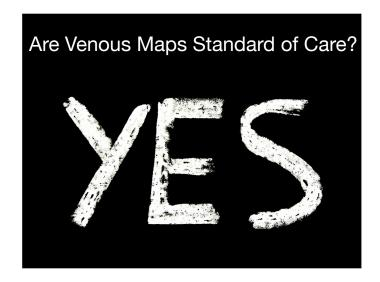


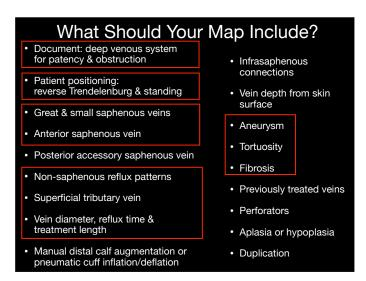
vascularultrasound@yahoo.com

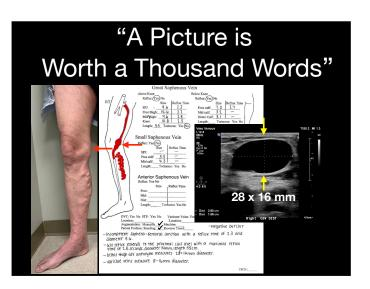




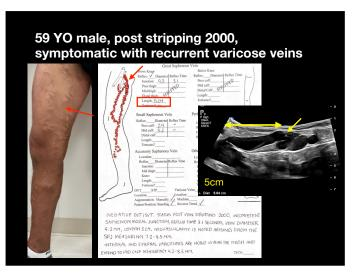
Vein Map Diagram

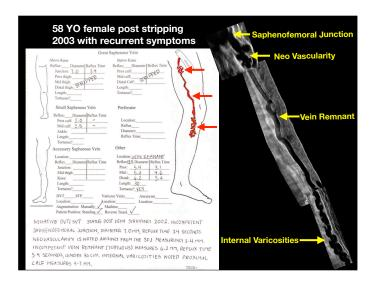
- Vein maps should be used in all superficial venous examinations
- Vein map is an effective communication tool between RVT, physician and patient
- Goal: document normal & abnormal anatomical variants
- Vein map diagram is the tool that helps us build the treatment plan

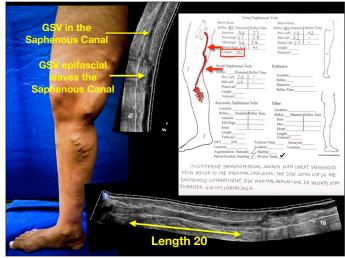


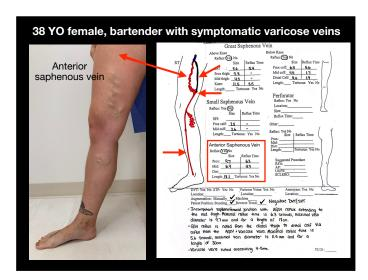












Conclusion

- Vein maps should be completed at the end of all superficial vein examinations
- Vein map is an excellent communication tool
- Vein map documents normal & abnormal anatomical variants
- Vein map allows us to build the treatment plan

