



Aortic diameter is not a perfect predictor


• We've all seen small AAA that rupture and large AAA that haven't


4cm, contained rupture

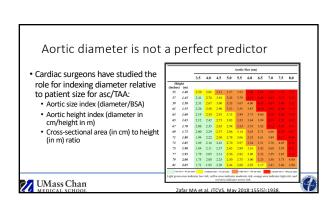
7.8cm, intact







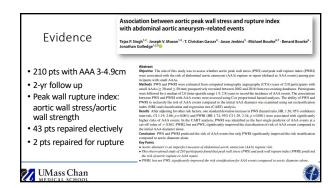















CONCLUSION: Aortic diameter is not a perfect predictor

- 10% of rAAA have diameters below guideline threshold recommendations
- Evidence suggests there definitely could be better methods for assessing rupture risk
- Special circumstances: rapid growth, saccular morphology, planned chemo/XRT, organ transplant

Shared decision making could lead to repair at smaller diameters.



