Turkish Glue And Perforating Veins In VLU Patients

A. Kürşat Bozkurt MD

Professor of Cardiovascular Surgery, University of Istanbul General Secretary, International Union of Phlebology President Elect, European College of Phlebology Local Chair, ESVS 2025 Annual Meeting



No Disclosure

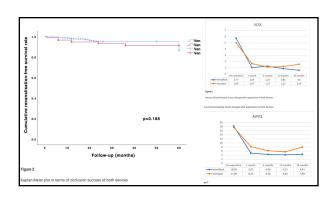
Comparative analysis of VenaBlock and VenaSeal Systems for catheter-guided endovenous cyanoacrylate closure in treating chronic venous insufficiency of the lower extremity: effectiveness and feasibility


Ahmet K Bozkurt ¹, Ozan O Balkanay ¹, Rasit Dinc ²

Affiliations + expand PMID: 39041783 DOI: 10.23736/S0392-9590.24.05143-5

Abstract

Cynococytek adhesive Course (CAC) systems are videly used to treat various views. In terms of efficacy and safety, lese northeration, and remiseder intervals are conflicted for advorance of the efficacy and safety, lese northeration, and course of the efficacy of these systems, venturally effectivenes, start has no. U.S. and an variables? Preventile are the most originate, venture and experience of the efficiency of these to commonly used CAC-based products, with title emphasics on safety. Published full-test articles on the Versalblock* and venture and experience of the efficiency of these to commonly used products, with title emphasics on safety. Published full-test articles on the Versalblock* and 254 extensives were selective, and for each product were evaluated by companing them with each orbit in first and offerboreases. In lost, light extensives from 11 studies using Versalblock* and 254 extensives from eight studies using Versalblock* and 254 extensives from eight studies using Versalblock* and 254 extensives for one of the counsible recentional conference in the extensive of the extensive of the extensive of the extensive of the versalblock* and 254 extensives from the extensive of the versalblock* and 254 extensives from the extensive of the versalblock* and 254 extensives from the extensive of the extensive of the versalblock* and 254 extensives from the extensive of the versalblock and 254 extensives from the extensive of the versalblock and 254 extensives from the extensive of the versalblock and 254 extensives from the extensive of the extensive of the versalblock and 254 extensives from the extensive of the versalblock and 254 extensives from the extensive of the versalblock and 254 extensives from the extensive of the extensive of the versalblock and 254 extensives from the extensive of the extensive of the extensive of the versalblock and 254 extensives and 254 extensives of the extensive of th


















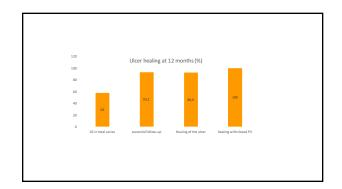


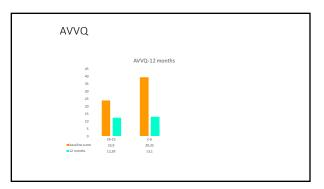














Some tips

- \bullet A conventional IV cannula (16 G – grey, or 18G - green) using an ultrasound guided technique
- Flushing the IV catheter with 5 cc 5% dextrose, 0r sterile distilled water.
- Tip at the fascia level
- 0.5 0.6 cc of glue is advanced
- Remember!

Turkish glue polymerized very quickly!



